



OPX-BOX Series

Cost-Efficient Fiber Testing with No Compromises

Ultra compact high-end **OTDR** with Bluetooth wireless and USB control

Up to 3 wavelengths for OTDR including Live port

Up to 42dB Dynamic Range and 1/4m Dead Zones

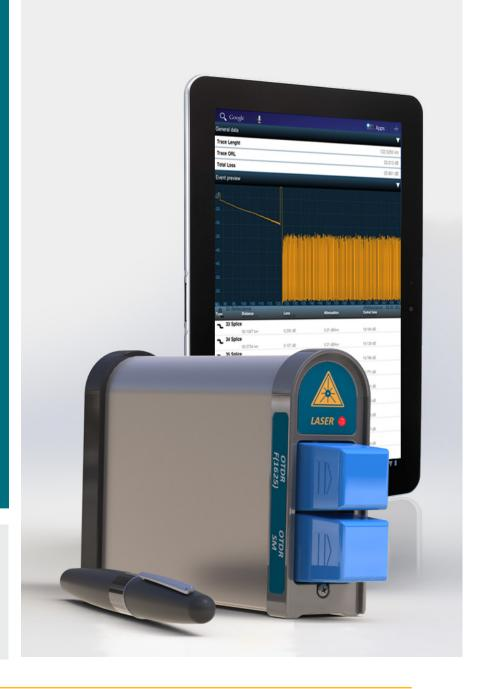
Optional LS/CW mode and VFL, no remote control needed to enable LS or VFL.

Software to control this device available for all popular platforms (Windows/iOS/Android/

Optimized for Fiberizer Cloud—powerful online tool for OTDR traces batch analysis and reporting

Check out our mobile OTDR Trace Viewer and Fiberizer Mobile Client

for iPhone OS and Android OS.




UNIT DESCRIPTION

Base Unit Connection with PC USB, Bluetooth Power supply Li-lon Battery (8 hours) Dimensions 125 x 31 x 85 mm Weight 0.4 kg

Smart "BOX"

- For simple operation like turning on VFL or LS just double-press the power button (no remote control need)
- Changeable optical adaptors (SC/FC/ST/LC)
- Aluminium case and gap-free design protect your device in hazardous environment







SOFTWARE PRODUCTS



Fiberizer software family

OPX-BOX OTDR is specially designed to be used with the Fiberizer software. It can be controlled via USB or Bluetooth from all supported platforms (Windows, MacOS, Linux, iOS, Android).

Fiberizer Cloud Connectivity

Most of the Tablet PC users can connect to the device wirelessly via 3G or WiFi, to upload measurement data to the server right from the field and/or receive instructions from supervisors.

Mobile Trace Analysis software with desktop capabilities

We have transformed many years of our experience into advanced software optimized for quick and fail-safe operations, to be used by any level of technicians. Now you can combine mobility and simplicity of your hand-held device with the power of professional testing equipment.





Agizer Online Software for all testing instruments

FIBERIZER CLOUD

Fiberizer Cloud is a complete web solution for business process management in fiber optic testing



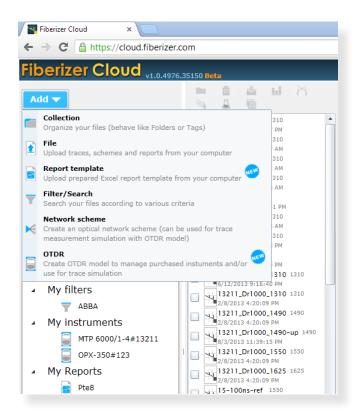
Get access from everywhere

Sign in to your account at home, office or away, on PC, Mac and other devices: iPhone, iPad, Android, and access your online repository of measurement data.

Add support of Fiberizer Cloud to your own OTDR software or tools by using our open API.

Analyze OTDR traces

Fiberizer supports traces from different vendors in Telcordia GR-196 and SR-4731 formats. Bidirectional analysis and template mode comparison are available.







Batch reporting with powerfull customization

Create a PDF ready-to-print report, or an Excel report for further automation. Your report can include your logo, company data and formulas thanks to editable Excel templates.

OTDR Modeling and Simulation

Design your virtual fiber optic line and generate corresponding OTDR traces. Play with OTDR parameters (like Dynamic Range) to see how the trace is changing.

Always up-to-date software

We are continuously implementing new amazing features to Fiberizer Cloud and you will always have the latest version.

Available in two flavors depending on how serious your business needs are:

- public web edition www.fiberizer.com with monthly subscription plans
- corporate server installation with user-based licensing

The Agizer OTDR

SPECIFICATION

* please check "How To Order" page for available models

C	TDR Parameters	Singlemode	Multimode		
BASE	Wavelength	1310/1550	850/1300		
	Dynamic Range	27/25	22/22		
	Event/Attenuation Dead Zone	2/10	2/10		
OPTIMA	Wavelength	1310/1490/1550//1625	850/1300		
	Dynamic Range	36/34/34//38	25/27		
	Event/Attenuation Dead Zone	1/4	1/4 (*850nm - 2/10)		
PRO	Wavelength	1310/1490/1550//1625	850/1300		
	Dynamic Range	39/35/36//39	28/30		
	Event/Attenuation Dead Zone	1/4	1/4		
PROM	Wavelength	1310/1490/1550//1625	N/A		
	Dynamic Range	43/38/43//41			
	Event/Attenuation Dead Zone	2/5			
	Attenuation resolution, dB	0.001			
	Distance measurement accuracy, m	$\pm (0.5 + resolution + 5x10-5xL)$			
	Attenuation measurement accuracy, dB/dB	0.05			
	Sampling resolution, m	0.16 7.6			
	Sampling points	up to 128 000			
	Optical connectors (changeable)	FC, ST, SC			
	Pulsewidth, ns	6, 25, 100, 300, 1000, 3000, 10000, 20000			
	Distance range, km	5, 10, 20, 40, 80 120, 160, 240			
LIGHT SC	DURCE				
	Wavelength, nm	1310 / 1550 / 1625 ±20	850 / 1300		
	Output power, dBm	> -4	N/A		
	Power level instability, dB	not more than ± 0.05 (15 min)	N/A		
	Optical connector	shared with OTDR (same port)	N/A		

The OPX-BOX OTDR

HOW TO ORDER

Please email us the following string to order the OTDR (see the list of our official dealers at the end)



Device Type

Model

BASE-15 - Wavelength 1310/1550

BASE-85 - Wavelength MM 850/1300

OPTIMA-15 - Wavelength 1310/1550

OPTIMA-16 **LIVE** - Wavelength 1310/1550//**1625**

OPTIMA-14 - Wavelength 1310/1490/1550

PRO-15 - Wavelength 1310/1550

PRO-16 **LIVE** - Wavelength 1310/1550//**1625**

PRO-14 - Wavelength 1310/1490/1550

CW Mode (Optional)

LS - Single Mode

* The option is not installed by default

Example: OPX-BOX - OPTIMA-16 LIVE - U3N - U3N - LS

VFL (Optional)

VFL - if applicable.

* The option is not installed by default

OTDR connectors (Optional)

U3N - (UPC Changeable ST/SC/FC) no Key

U3K - (UPC Changeable ST/SC/FC) with Key

A3K - (APC Changeable ST/SC/FC) with Key

U4K - (UPC Changeable ST/SC/FC/LC) with Key

A4K - (APC Changeable ST/SC/FC/LC) with Key

UFC, USC, AFC, ASC

* U3N is installed by default



The Agizer OTDR

RELATED PRODUCTS

Device Type	BASE	OPTIMA	PRO	PROM	LS	PM	VFL
OPX-350	•				•	•	•
OPX-BOX					•		•
OPX-RTU							
OPX-970	•				•		•
IIT-6000					•	•	•
IIT-9000							•



OPX-350



OPX-BOX



OPX-RTU







IIT-9000





CONTACT US

AGIZER MAIN OFFICE

Europe Tel: +370 60512523

Address: Gelvonu str. 2, Vilnius LT-07149, Lithuania

Email: info@agizer.com www.agizer.com

OFFICIAL DEALERS

USA Intellity Systems, Inc.

Tel: +408 7025944

Mailing Address: 16410 NE 20th Street, Bellevue, WA 98008 USA

Email: info@intellitysystems.com www.intellitysystems.com

Asia Intellimax Systems HK Limited

Tel: +86 13701335117

Address: Room 1701,111 Leighton Road, Causeway Bay, Hong Kong

Email: sales@intellimaxsystems.com

Eastern Institute of Information Technologies

Europe Tel: + 375 17 327 23 52,

+ 375 17 327 13 48

Address: Oktyabrskaya st., 19/5, office 306, 220030, Belarus, Minsk,

Email: sales@beliit.com www.beliit.com

Find us on Facebook

https://www.facebook.com/Agizer.Ltd

